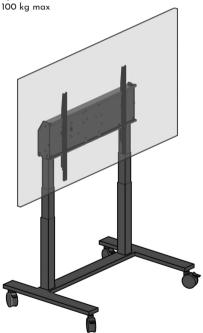
HEIGHT ADJUSTABLE MOBILE FLOORSTAND

for i3TOUCH 55" - 86" and compatible displays up to VESA 800x600

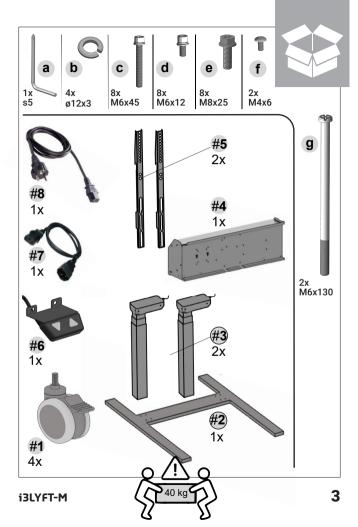




Concise Installation Guide Guía de Instalación Concisa رصتخملا تىبثتالا لىلد Guia de Instalação Concisa Guide d'Installation Concis Kurzanleitung zur Installation Kısa Kurulum Kılavuzu Guida all'Installazione Concisa Beknopte Installatiehandleiding Zwiezły Przewodnik Instalacyjny Ghid de Instalare Concis Rövid Telepítési Útmutató Stručný Instalační Průvodce Συνοπτικός Οδηγός Εγκατάστασης Kort Installation Guide Кратко Ръководство за Инсталиране Kort Installation Guide Ytimekäs Asennusopas Stručný Inštalačný Sprievodca Sutrumpintas Idiegimo Vadovas Kratek Vodnik za Namestitev Kompakts Instalācijas Celvedis Kokkuvõtlik Paigaldusjuhend Treoir Gairid ar Thaiscéaladh Gwida ta' Installazzjoni Konsiża







Important safety information for both installer and user:

Installer:

- Before starting the installation, read the safety instructions and this product manual carefully.
- Failure to read, thoroughly understand, and follow all instructions can result in serious personal injury and damage to equipment!

User:

 Please carefully read the below safety information and user manual (if included) before using the product to ensure a failure-free working unit and avoid accidents.

Electrical Safety

- Connect the unit to a properly grounded outlet only. Make sure the unit can be immediately separated from the power outlet.
- If the power cable is used as circuit breaker, the socket-outlet shall be easily accessible.
- Only use the unit in dry rooms, protect it from water and other liquids.
 Clean the unit with drycloth only. Do not dismantle the lift unit.
 RISK OF ELECTRIC SHOCK. There are no serviceable parts inside.
- In case of dysfunction, unplug the unit from power outlet and wait for 2 minutes and plug it back it. If the problem persists, contact an authorized technical service person.
- Do not overuse the cable(s) or damage it in any other way.
 Replace damaged cable(s) immediately with new identical cable(s).
- The unit does not have dripping or splashing protection.
 Do not place any liquid objects on. Do not spray the unit with any liquid.
- To reduce the risk of electric shock, always unplug the power from the power outlet before cleaning.
- · Disconnect power cable from power outlet before displacing the product.

Mechanical Safety

- Always keep product's moving path free from obstacles.
- Before moving the unit up or down, ensure at least 20 cm/ 7.9 inch safety distance from any part of the unit to any other elements in order to avoid collision.
- · In case of an accident, please stop operating immediately.
- · Always move the product with the display in the lowest position.

Severe risk of injury when unit tips over.

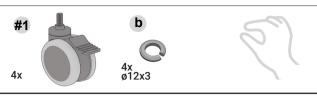
- · Do not push the Electric Stand from the front or back.
- · Do not move the Electric Stand by pushing on the Display.
- Keep fingers and other body parts away from hazardous moving parts.
- Exceeding the weight-capacity can result in serious personal injury and/or damage to equipment.
- It is the installer's responsibility to make sure the total weight including accessories does not exceed the maximum load of 100 kg.
 Using it with heavier screens may result in instability causing tip over and resulting in death or serious injury or damage!
- The height adjustable feature will not function properly if the total weight exceeds the given maximum load of 100kg.
- The installation, maintenance and un-installation of the product should be operated by trained professional and skilled personnel.

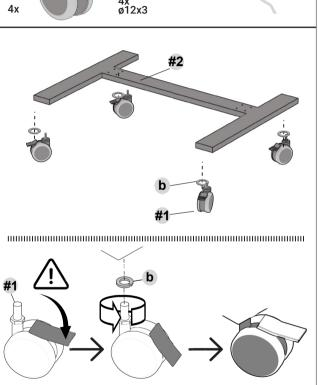
The intended use of the product:

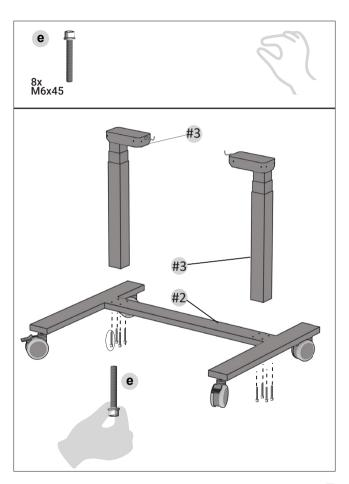
- The product is intended to be used for the mounting and height adjustment of passive or interactive large format display.
- The product is intended for in-door usage in classrooms, offices or meeting rooms at temperatures between 0 to 40°C (32°F to 104°F).
- Please make sure the indoor environment is dry and cool.
 Normal operating humidity is 10%-90%RH.
 - Do not use this product in an outdoor environment.
- The product is intended to be used by adults; children under the age of 16 should only use the product under adult supervision.
- · Duty cycle: 2 min on/ 18 min off.
- The Electric Stand motors are intended for intermittent use.
- Continuous or extended use (more than 2 minutes) will trigger the safety system to switch the motors off. If this occurs, please wait at least 18 minutes before re-operating.
- The system will switch back from protection mode to normal. If not, unplug it from power for 2 minutes and then reconnect.

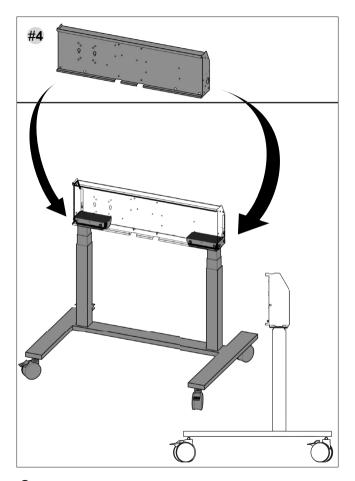
Anti-collision function:

- The product will be stopped and moved up 50mm automatically when an obstacle or jitter is detected during descending operation.
- The product will be stopped automatically when an obstacle or jitter during ascending operation.
- The anti-collision function does not relieve the user of his responsibility to respect the safety distances when operating the device.

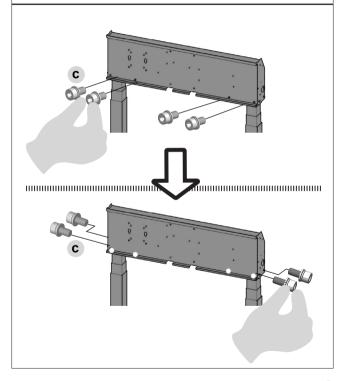


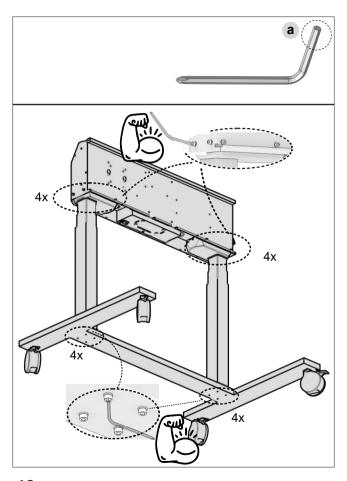


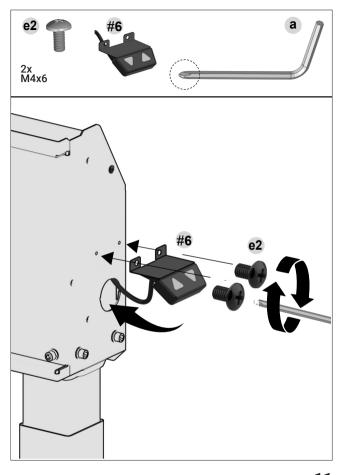


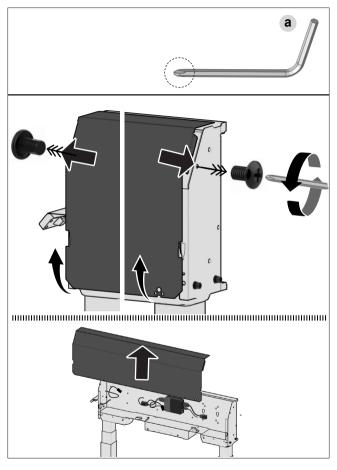


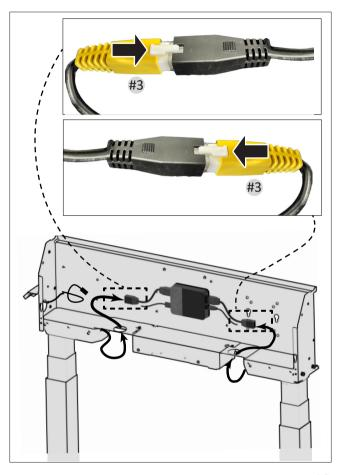


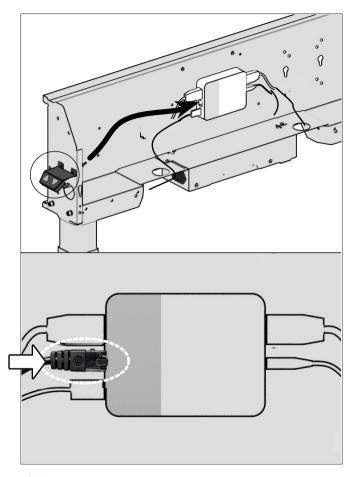







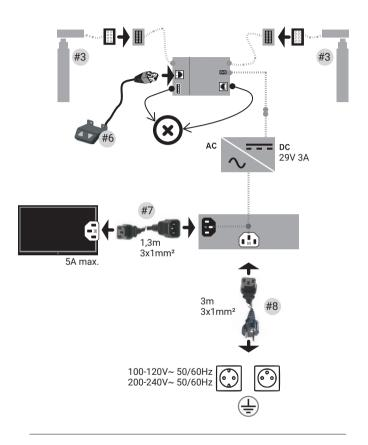


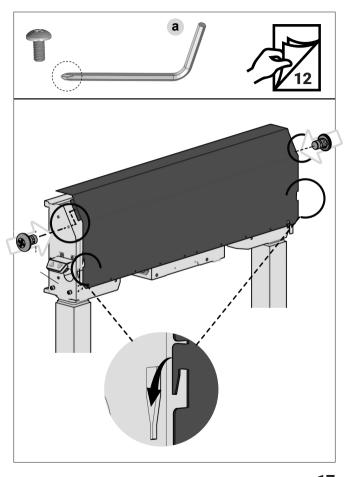


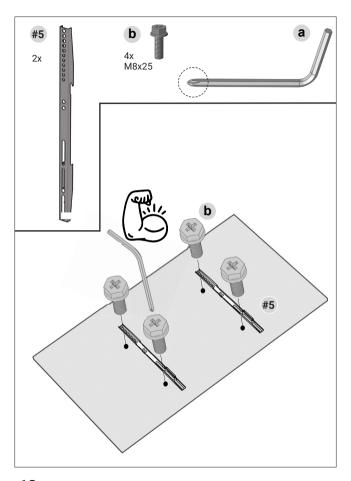


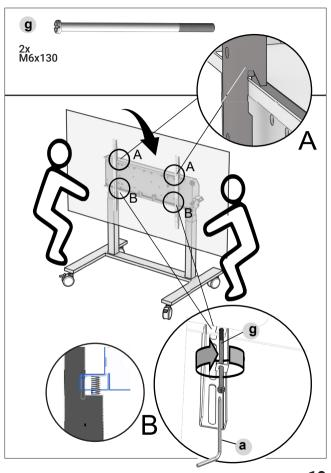


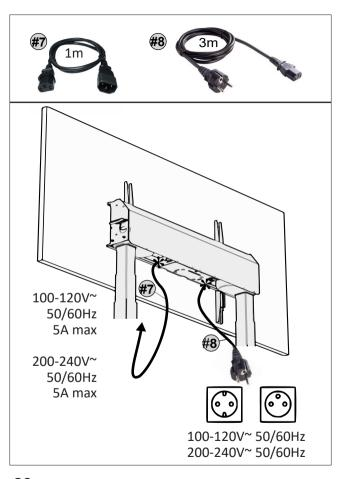
OVERVIEW OF CONNECTIONS

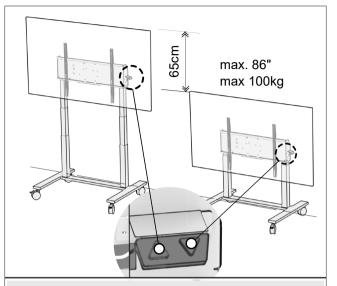












- When using it for the first time, you need to press the down button 5 seconds to reset.
- After the reset starts, the columns automatically drop to the lowest point and then automatically rebounds 7mm. This means 'reset complete'.
- If it goes to the bottom and bounces 50mm, it needs to be forced to reset. Proceed as follows:
 - * Press the down button for 10 seconds.
 - * The column goes to the bottom and rebounds 50mm.
 - * Then keep pressing the down button for 5s to reset,
 - * When the column descends to the b0ttom and rebounds 7mm, the reset is complete).

• Use the controller to rise the stand, ensure it functions normally, and observe the length of the AC cable to ensure that it will not be pulled.







BEWARE OF ELECTRICAL SAFETY.
CONNECT TO A GROUNDED POWER OUTLET.
DO NOT OPEN; NO USER SERVICEABLE PARTS
INSIDE.



AT ANY TIME, THE UNIT MUST BE ABLE TO BE DISCONNECTED FROM MAINS.



KEEP THE MOTION AREA FREE FROM OBJECTS.
KEEP A SAFETY DISTANCE FROM AT LEAST 20CM.



ASSURE INSTALLATION BY COMPETENT PERSON. ANTI-COLLISION IS TO LIMIT MECHANICAL DAMAGE. KEEP SAFETY DISTANCE TO PREVENT PERSONAL INJURY.



ALWAYS MOVE THE UNIT DOWN FIRST, THEN DIS-CONNECT FROM MAINS, BEFORE DISPLACING THE FLOORSTAND.



DO NOT USE THE FLOORSTAND ON AN UNEVEN FLOOR. THERE IS RISK OF TILTING AND IT MAY DAMAGE THE PRODUCT.



FOR INSIDE USE ONLY.

PROTECT FROM WET, SPRAY AND FLUIDS.
CLEAN WITH A MICROFIBER OR DAMP CLOTH.



www.i3-technologies.com info@i3-technologies.com